# Ife without limitations

MICROSKIN® based OSTOMY POUCHING SYSTEMS

# Product Catalog 2013-2014

Ben Moon cancer survivor surfer photographer ostomate

800 582-0707 www.cymedostomy.com

# Cymed Ostomy Co.



## TABLE OF CONTENTS

	What makes a MicroSkin® Ostomy Pouch better? 3
	Urostomy Pouching Systems4
	Colostomy One-Piece Pouching Systems
	Colostomy Two-Piece Pouching Systems 10
	Ileostomy One-Piece Pouching Systems12
	Ileostomy Two-Piece Pouching Systems14
	Accessories15
0	Pediatric Pouching Systems16
	MicroSkin <sup>®</sup> Hints and Tips18
	Applying a MicroSkin <sup>®</sup> Pouch



2 Visit www.cymedostomy.com for information, tips, and how-to videos.

## What makes a MicroSkin® Ostomy Pouch better?

#### The MicroSkin® Adhesive Barrier

The MicroSkin<sup>®</sup> Adhesive Barrier is what keeps your pouch attached to your body. MicroSkin<sup>®</sup> is made of a latex-free, hypoallergenic, polyurethane polymer film. Designed with an emphasis on comfort and durability, at just  $\frac{1}{1000}$  of an inch thick and the ability to stretch up to 500%, the MicroSkin<sup>®</sup> barrier accomplishes a comfort unparalleled with any other pouching system on the market.

MicroSkin<sup>®</sup> already has a well-established reputation of strength and durability, both in the water and under extreme situations, which has made it a favorite among active ostomates; yet the comfort and dependability can be enjoyed by any ostomate. MicroSkin<sup>®</sup> offers innovative design benefits that far exceed any other pouching system on the market today!

- BREATHABLE: air and perspiration pass through the MicroSkin<sup>®</sup>, but fluid and bacteria cannot. This allows your skin to heal and maintain itself naturally, helping prevent against skin breakdown and irritation.
- WATERPROOF: since fluids can't enter MicroSkin<sup>6</sup>, security can be maintained while bathing or swimming.
- THIN: extremely Low-Profile, measuring just 1000 of an inch, MicroSkin<sup>®</sup> comfortably contours and stretches with your body's natural curves and movements.
- DEPENDABLE: proven under the most demanding conditions: John Dermengian (Ileostomate) wore the same MicroSkin<sup>®</sup> pouch as he swam 2.4 miles, rode his bike 112 miles, and then ran 26.2 miles, as he competed in the 2003 Ironman Triathlon in Hawaii.

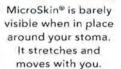
#### The Cymed Hydrocolloid Washer

Washers provide extra protection and support to the skin surrounding the stoma without sacrificing comfort. Naturally extracted from citrus peels, Cymed's washers are a specially formulated pectin-based hydrocolloid. Washers can provide some absorption and longer wear time for wounds, as well as providing some minor convexity for recessed stomas.

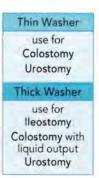
- MicroSkin<sup>a</sup> barriers are available with integrated washers, or can be purchased separately.
- Sizes: available in Cut-to-Fit or in any of our Pre-cut sizes.
- Thickness: available as either Thin (1mm) or Thick (2mm).

#### Cymed Pouches are Medicare reimbursable.

Call 800 582-0707 for more product information







# **Urostomy Pouching Systems**

9" Clear Urostomy Pour	ch		Box of 10 HCPCS A4391
<ul> <li>MicroSkin<sup>®</sup> Adhesive Barrier</li> <li>Anti-Reflux Design</li> <li>Includes Two Night Drainage Connectors</li> <li>Snap Cap Closure</li> </ul>	Plain Barrier— No Washer	Thin Washer	Thick Washer
Cut-to-fit for Stomas up to $1\frac{3}{4}$ " (45mm)	86300*	86300W	86300E
Pre-cut sizes:			
For $\frac{3}{4}$ " (19mm) stoma	86319		
For $\frac{7}{8}$ " (22mm) stoma	86322	86322W	86322E
For 1" (25mm) stoma	86325	86325W	86325E
For $1\frac{1}{8}$ " (29mm) stoma	86329	86329W	86329E
For $1\frac{1}{4}$ " (32mm) stoma	86332	86332W	86332E
For 1 <sup>3</sup> / <sub>8</sub> " (35mm) stoma		86335W	86335E
For 1 <sup>1</sup> / <sub>2</sub> " (38mm) stoma		86338W	86338E

\*86300 series is cut  $\frac{1}{8}$ " larger than stoma size to ensure that the transparent film does not push on the stoma in any way. Cut-to-fit for Stomas up to  $1\frac{3}{4}$ " (45mm)

# life without limitations

*Frank Luciano* was diagnosed with bladder cancer in 2005. His wife Janet was a great support system for him for the first year. Now Frank has it down and can change his urostomy pouch in 2 minutes!



Frank's stoma is flush with his skin—and he has a hernia. The MicroSkin® urostomy pouch #86300 is ideal for this situation. This pouch stays in place for Frank even with a daily swim, golf, and tending his favorite hibiscus.



# **Urostomy Pouching Systems**

## 11" Large-Size Clear Urostomy Pouch with Large Plain Barrier

- · Large-Size MicroSkin<sup>®</sup> Adhesive Barrier
- Anti-Reflux Design
- Includes Two Night Drainage Connectors
- Snap Cap Closure

Cut-to-fit for Stomas up to  $2\frac{1}{2}$ " (64 mm)

\* Large Barrier washer now available separately. (See pg. 15 for more details)

## Cymed Night Drain Adaptor

- · EZ grip molded design
- · For use with urostomy pouching system

Two standard night drainage connectors are included in every box of urostomy pouches.

Urostomy pouch is attached to the body with MicroSkin®





No belts or plastic means the MicroSkin® pouch is not discernable even in snugfitting jeans.

87000

## **Useful Tips for Urostomy Users**

- Do Cymed's urostomy pouches work with a flush or recessed stoma? Yes, the urine simply flows over the skin-like MicroSkin and there is no need for convexity. The MicroSkin<sup>®</sup> Plain Barrier or the barrier with the thin washer are appropriate for a flushed or recessed stoma.
- How does Cymed's urostomy pouch connect to overnight drainage?

Our night drainage connector is a vinyl surgical tube that pushes on to the end of the pouch and to the overnight drainage bag. A molded adaptor with a wider diameter providing more leverage for application is also available (87000).

Call 800 582-0707 for more product information



Box of 10 HCPCS A4391

3 tubes/package HCPCS A9900



l

ne-Piece 11" Drainable P	ouch	Box of 10 HCPCS A4388
<ul> <li>MicroSkin<sup>®</sup>Adhesive Barrier</li> <li>Thin washer</li> </ul>	CLEAR	OPAQUE
Cut-to-fit for Stomas up to $1\frac{3}{4}$ " (45mm)	81300	81400
Pre-cut sizes:		
For $\frac{7}{8}$ " (22mm) stoma	81322	81422
For 1" (25mm) stoma	81325	81425
For $1\frac{1}{8}$ " (29mm) stoma	81329	81429
For $1\frac{1}{4}$ " (32mm) stoma	81332	81432
For 1 <sup>3</sup> / <sub>8</sub> " (35mm) stoma	81335	81435
For $1\frac{1}{2}$ " (38mm) stoma	81338	81438

Pouch with Filter	Box of 10 HCPCS A4424
CLEAR	OPAQUE
81300F	81400F
81322F	81422F
81325F	81425F
81329F	81429F
81332F	81432F
81335F	81435F
81338F	81438F
	CLEAR 81300F 81322F 81322F 81322F 81322F 81322F 81322F 81332F 81332F 81332F

GOVE TEX® is a registered trademark of W. L. Gore & Associates

F Visit www.facebook.com/CYMED for information and how-to videos.

One-Piece 11" Press 'n Seal Drainable Pouch	Box of 10
	HCPCS A4388

- MicroSkin<sup>®</sup>Adhesive Barrier
- Thin washer

Pre-cut sizes:

· Press 'n Seal Closure

Cut-to-fit for Stomas up to  $1\frac{3}{4}$ " (45mm)

For 3" (22mm) stoma

For 1<sup>1</sup>/<sub>8</sub>" (29mm) stoma

For 1<sup>1</sup>/<sub>4</sub>" (32mm) stoma

For 1<sup>3</sup>/<sub>8</sub>" (35mm) stoma

For 12" (38mm) stoma

For 11/2" (38mm) stoma

For 1" (25mm) stoma

T			
	h		2

81322V

81325V

81329V

81332V

81335V

81338V

Press 'n Seal

## (Similar to Velco®)

Simply fold up the pouch 5 times and press the locking flap for a secure closure.

## One-Piece 11" Press 'n Seal Drainable Pouch with Filter

Box of 10 HCPCS A4424 MicroSkin Adhesive Barrier · Gore-tex Charcoal Filter Thin washer Press 'n Seal Closure Cut-to-fit for Stomas up to  $1\frac{3}{4}$ " (45mm) 81400V Press 'n Seal Closure Pre-cut sizes: (Similar to Velco®) For  $\frac{7}{8}$ " (22mm) stoma 81422V Simply fold up the pouch 5 times and For 1" (25mm) stoma 81425V press the locking flap For  $1\frac{1}{8}$ " (29mm) stoma 81429V for a secure closure. For  $1\frac{1}{4}$ " (32mm) stoma 81432V For  $1\frac{3}{8}$ " (35mm) stoma 81435V

#### Call 800 582-0707 for more product information

81438V

# One-Piece 11" Drainable Pouch with Plain Barrier Box of 10

MicroSkin<sup>®</sup>Adhesive Barrier

Cut-to-fit for Stomas up to  $1\frac{3}{4}$ " (45mm) stoma



81100





81120

#### One-Piece 11" Press 'n Seal Drainable Pouch with Plain Barrier

Box of 10 HCPCS A4388

- MicroSkin®Adhesive Barrier
- Press 'n Seal Closure

Cut-to-fit for Stomas up to  $1\frac{3}{4}$ " (45mm) stoma

81100V



Press 'n Seal Closure (Similar to Velco®)

Simply fold up the pouch 5 times and press the locking flap for a secure closure.

#### One-Piece 9" Drainable Pouch with Plain Barrier HCPCS A4388

MicroSkin<sup>®</sup>Adhesive Barrier





Cut-to-fit for Stomas up to  $1\frac{3}{4}$ " (45mm)

**OPAQUE** 



41120

You Tube Visit http://www.youtube.com/user/CymedOstomy for how-to videos.

One-Piece 9" Drainable P	ouch	Box of 10 HCPCS A4388
<ul> <li>MicroSkin<sup>®</sup>Adhesive Barrier</li> <li>Thin washer</li> </ul>	CLEAR	OPAQUE
	CT.	
Cut-to-fit for Stomas		500
up to $1\frac{3}{4}$ " (45mm)	41300	41400
Pre-cut sizes:		
For <sup>7</sup> / <sub>8</sub> " (22mm) stoma	41322	41422
For 1" (25mm) stoma	41325	41425
For 1 <sup>1</sup> / <sub>g</sub> " (29mm) stoma	41329	41429
For $1\frac{1}{4}$ " (32mm) stoma	41332	41432
For $1\frac{3}{8}$ " (35mm) stoma	41335	41435
For $1\frac{1}{2}$ " (38mm) stoma	41338	41438

#### One-Piece 8" Closed-End Pouch

•	MicroSkin	Adhesive	Barrier
---	-----------	----------	---------

- Charcoal Filter
- Thin Washer

Cut-to-fit for Stomas up to  $1\frac{3}{4}$ " (45mm)







**OPAQUE** 



85400 • Plain barrier with no washer



**Ben Moon** was diagnosed with colo-rectal cancer at the age of 29. Now with a permanent colostomy, he is back to doing all of the things he loves. He makes a living as an adventure photographer (his Web site is moonfoto.com) and he enjoys surfing, climbing, and yoga. All of these sports demand a lot from an ostomy appliance. Ben uses Cymed's MicroSkin® pouches. He says, "No other product on the market even remotely works in the water the way MicroSkin® does."

5		Box of 5
Plain Barrier	Thin Washer	HCPCS A4410 Thick Washer
58100	58000	78000
	58022 58025 58029 58032 58035	78022 78025 78029 78032 78035 78038
	Barrier	Plain Barrier Thin Washer 58100 58000 58022 58025 58029 58032

Two-Piece Drainable Pouch Options	Two-Piece	Drainable	Pouch	Options
-----------------------------------	-----------	-----------	-------	---------

Box of 10 HCPCS A5063

11" pouch	9" pouch
0	0
51445	41445
51345	41345
51445	41445

C	I.	E	A	R


OPAQUE

 For use with all regular Cymed two-piece Barriers

 For use with all regular Cymed two-piece Barriers

Press 'n Seal Closure





10 Visit www.cymedostomy.com for information, tips, and how-to videos.

#### Two-Piece Large-Size Drainable System

- Barrier cut-to-fit for stomas up to 2<sup>1</sup>/<sub>2</sub>" (64 mm)
- MicroSkin<sup>®</sup> Adhesive Barrier



68100 Box of 5 HCPCS A4415



68364 Box of 10 HCPCS A5063



68464 Box of 10 HCPCS A5063

\* Large Barrier washer now available separately. (See pg. 15 for more details)

#### **Two-Piece Closed-End Pouch Options**

- GORE-TEX <sup>®</sup> Charcoal Filter
- · For use with all Cymed regular two-piece Barriers
- Opaque





8" pouch 55645 Box of 15 HCPCS A4419



6" pouch 35645 Box of 10 HCPCS A4419



Stoma Cap 25645 Box of 15 HCPCS A5055

Includes absorbent liner

Box of 10

#### **Two-Piece System Irrigation Sleeve**

• For use with all regular Cymed two-piece Barriers





Call 800 582-0707 for more product information

ne-Piece 11" Drainable	Pouch	Box of 10 HCPCS A4388
<ul> <li>MicroSkin<sup>®</sup> Adhesive Barrier</li> <li>Thick Washer</li> </ul>	CLEAR	OPAQUE
Cut-to-fit for Stomas up to $1\frac{3}{4}$ " (45mm)	78300	78400
Pre-cut sizes:		
For $\frac{7}{8}$ " (22mm) stoma	78322	78422
For 1" (25mm) stoma	78325	78425
For $1\frac{1}{8}$ " (29mm) stoma	78329	78429
For $1\frac{1}{4}$ " (32mm) stoma	78332	78432
For 1 <sup>3</sup> / <sub>8</sub> " (35mm) stoma	78335	78435
For $1\frac{1}{2}$ " (38mm) stoma	78338	78438

One-Piece 9" Drainable P	ouch	Box of 10 HCPC5 A4388
<ul> <li>MicroSkin<sup>™</sup> Adhesive Barrier</li> <li>Thick Washer</li> </ul>	CLEAR	OPAQUE
	-	Carlo and
Cut-to-fit for Stomas up to $1\frac{3}{4}$ " (45mm)	48300	48400
Pre-cut sizes:		
For <sup>7</sup> / <sub>8</sub> " (22mm) stoma	48322	48422
For 1" (25mm) stoma	48325	48425
For 1 <sup>1</sup> / <sub>8</sub> " (29mm) stoma	48329	48429
For $1\frac{1}{4}$ " (32mm) stoma	48332	48432
For 1 <sup>3</sup> / <sub>8</sub> " (35mm) stoma	48335	48435
For $1\frac{1}{2}$ " (38mm) stoma	48338	48438

One-Piece 11" Drainable I	Pouch	Box of 10 HCPCS A4388
<ul> <li>MicroSkin*Adhesive Barrier</li> <li>Thick washer</li> <li>Press 'n Seal Closure</li> </ul>		
	1	5
Cut-to-fit for Stomas up to $1\frac{3}{4}$ " (45mm)	78400V	Press 'n Seal Closure
Pre-cut sizes:		(Similar to Velco®)
For $\frac{7}{8}$ " (22mm) stoma	78422V	Simply fold up the
For 1" (25mm) stoma	78425V	pouch 5 times and
For $1\frac{1}{8}$ " (29mm) stoma	78429V	press the locking flap
For $1\frac{1}{4}$ " (32mm) stoma	78432V	for a secure closure.
For $1\frac{3}{8}$ " (35mm) stoma	78435V	
For $1\frac{1}{2}$ " (38mm) stoma	78438V	

#### The Original ILE-SORB®

Soluble absorbent granule packets for ileostomy effluent.

The Original ILE-SORB<sup>®</sup> granules absorb the ileostomy fluid and evenly distribute the weight.

- Increases security
- Keeps effluent away from barrier —can increase weartime
- Makes emptying more manageable
- Plastic film packet enclosing the granules dissolves inside pouch





87210 90 packets 87230 135 packets



John Dermengian, an Ironman triathlete, uses MicroSkin Ostomy Pouches for his ileostomy. John finished the grueling Ironman Triathlon in Hawaii in October of 2003. He swam 2.4 miles, rode 112 miles on his bicycle and then ran 26.2 miles. His MicroSkin ostomy pouch passed the test!

#### HCPCS A4422

## **Ileostomy Two-Piece Pouching Systems**

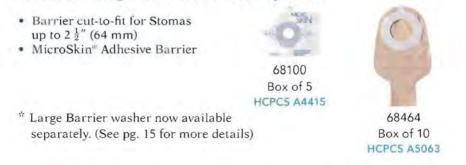
Two-Piece System Barriers with	Thick Washer	Box of 5 HCPCS A4410
<ul> <li>MicroSkin<sup>®</sup> Adhesive Barrier</li> <li>Universal flange works with all Cymed two-piece pouches (except 68100)</li> </ul>	2	
Cut-to-fit for Stomas up to $1\frac{3}{4}$ " (45mm)	78000	
Pre-cut sizes:		
For $\frac{7}{8}$ " (22mm) stoma	78022	
For 1" (25mm) stoma	78025	
For $1\frac{1}{8}$ " (29mm) stoma	78029	
For $1\frac{1}{4}$ " (32mm) stoma	78032	
For 1 <sup>3</sup> / <sub>8</sub> " (35mm) stoma	78035	
For $1\frac{1}{2}$ " (38mm) stoma	78038	

#### **Two-Piece 11" Drainable Pouch Options**

Box of 10 HCPCS A5063

11" pouch	11" pouch	11" pouch	9" pouch
	and the second		6
184		~	
			1
78445V Press 'n Seal Closure	51445V Press 'n Seal Closure	78445	41445
	with GORE-TEX <sup>®</sup> filter		

#### Two-Piece Large-Size Drainable System



14 You Tube Visit http://www.youtube.com/user/CymedOstomy for how-to videos.

## Accessories

## The Cymed Hydrocolloid Washer

#### Canister of 30 HCPCS A4404

Washers provide extra protection and support to the skin surrounding the stoma without sacrificing comfort. Naturally extracted from citrus peels, Cymed's washers are a specially formulated pectin-based hydrocolloid. Washers can provide some absorption and longer wear time for wounds, as well as providing some minor convexity for recessed stomas.

-		THIN	THICK
•	<b>Cut-to-fit</b> for Stomas up to $1\frac{1}{2}$ " (38mm)	89410	78910
20	Pre-cut sizes:		
0	For $\frac{7}{8}$ " (22mm) stoma	89422	78922
~~	For 1" (25mm) stoma	89425	78925
	For $1\frac{1}{8}$ " (29mm) stoma	89429	78929
60	For $1\frac{1}{4}$ " (32mm) stoma	89432	78932
	For 1 <sup>3</sup> / <sub>8</sub> " (35mm) stoma	89435	78935
~ 0	For 1 <sup>1</sup> / <sub>2</sub> " (38mm) stoma	89438	78938
	Large Sizes:		
	<b>Cut-to-fit</b> for Stomas up to $2\frac{1}{2}$ " (64mm)	99410	98910

## The Cymed Seal

Moldable, stretchable washer fits any stoma. Fills irregularities, and provides a waterproof seal and skin protection.

- CS 1000 10 seals per package CS 1020 20 seals per package
- CS 1030 30 seals per package

## Micro Skin® Applicator

Optional for use applying MicroSkin<sup>®</sup> Adhesive Barrier. The mirror reflects the stoma and allows you to line up the stoma in the mirror to place the pouch accurately.

#### 89180



## Cavilon"

Cavilon<sup>19</sup> by 3M, is an alcohol-free wipe that dries quickly to form a breathable coating on the skin. Cavilon<sup>19</sup> will help protect the skin and may also aid the MicroSkin<sup>6</sup> to adhere to your body and achieve greater wear times.

3M-3344	Box of 25 individual wipes	HCPCS A5120
3M-3346	28 mL Bottle	HCPCS A4369



Call 800 582-0707 for more product information

UCOCC A4300



# **Pediatric Pouching Systems**

## **One-Piece 7" Fistula Pouch**

- MicroSkin<sup>®</sup> Adhesive Barrier
- Anti-Reflux Design
- Supplied with Two Drainage Adapters

Plain Barrier	Thin Washer
(C)14	-351
86400	86400W
Cut-to-fit for	Cut-to-fit for
Stomas up to $1\frac{3}{4}$ " (45mm)	Stomas up to $1\frac{3}{4}$ " (45mm)

## **One-Piece 7" Drainable Pouch Options**

Box of 10 HCPCS A4424

<ul> <li>MicroSkin<sup>®</sup> Adhesive Barrier</li> </ul>	Plain Barrier	Thin washer	Thick washer
• Gore-tex® Charcoal Filter	81530	81530W	78530
	Cut-to-fit for Stomas up to $1\frac{3}{4}$ " (45mm)	Cut-to-fit for Stomas up to $1\frac{3}{4}$ " (45mm)	Cut-to-fit for Stomas up to $1\frac{3}{4}$ " (45mm)
CLEAR	81520	81520W	78520
OPAQUE	81530	81530W	78530

## **One-Piece 9" Drainable Pouch**

Box of 10 HCPCS A4388

<ul> <li>MicroSkin<sup>®</sup> Adhesive Barrier</li> </ul>	Plain Barrier	Thin washer	Thick washer
<ul> <li>Three Barrier Options</li> </ul>	-00	3	
	41100	41400	48400
Cut-to-fit CLEAR	41100	41300	48300
Cut-to-fit <b>OPAQUE</b>	41120	41400	48400

16 Visit www.cymedostomy.com for information, tips, and how-to videos.

#### Box of 10 HCPCS A4391

## **Pediatric Pouching Systems**

## **Two-Piece Barriers**

#### MicroSkin<sup>®</sup> Adhesive Barrier with Universal Flange

• Three Barrier Options

Cut-to-fit

Plain Barrier	Thin washer	Thick washer
SIN	1994	1 200
* <b>O</b> *	0	2
58100	58000	78000

For Pre-cut sizes refer to page 10

## **Two-Piece Pouch Options**

· For use with all regular Cymed two-piece barriers

Two-Piece 6" closed end pouch	35645	Box of 10	HCPCS A4419	(*details on page 11)
Two-Piece 9" drainable pouch	41345	Box of 10	HCPCS A5063	(*details on page 10)
Two-Piece 9" drainable pouch	41445	Box of 10	HCPCS A5063	(*details on page 10)
Two-Piece 8" closed end pouch	55645	Box of 15	HCPCS A4419	(*details on page 11)



#### Box of 5 HCPCS A4410

# **MicroSkin® Hints and Tips**

#### Creating the best bond between your skin and MicroSkin®

In most cases, **MicroSkin adheres best on clean**, **dry skin**. Wash with plain water and dry the skin thoroughly. Avoid application in a steamy bathroom or if you are sweating.

#### What if the MicroSkin® doesn't stick well?

- If you must use soap around your stoma, use one with minimal moisturizers such as lvory.
- Skin preps and powders diminish adhesion, and are not recommended to use with any MicroSkin product. Additionally, the use of any product between your skin and the MicroSkin can compromise the breathability of the MicroSkin (see pg. 3 for more information on Breathability).
- Washers (for more details on washers, see pg. 3) create a flexible, secure seal. Ensure washer size: washer should touch all the way around stoma without squeezing, leaving no visible gap.
- Skin irritation or breakdown a common reason for a pouch to not stay on. Moisture from red or broken skin can float the MicroSkin off. Care of skin irritation should be guided by your ostomy nurse or health care professional. You may also consider using 3M Cavilon<sup>™</sup> (see pg. 15).

If there is leakage . . . the solution is identifying the root cause and to remove it. This may take some investigative work, then practice implementing a correction, but it's worth it. Until a solution is found, skin protection is very important (consider using 3M Cavilon<sup>TM</sup>, see pg 15).

#### Possible causes and solutions for leakage are:

- Leaving a small gap between the washer and the stoma does not allow a seal to be formed and can create a "channel" for liquid to leak through. Solution: when putting on a pouch, ensure the washer is touching the stoma all around (use a CTF size if necessary), and a good seal is more likely.
- If no washer is used, ensure you press the MicroSkin firmly down on the skin when putting it on for best adhesion and to prevent tiny openings for liquid to seep through. If that doesn't work, consider Skin Tac—this is a wipe-on adhesive. It creates a tacky surface for the washer and MicroSkin to cling to.
- If irregular skin contour causes leakage, try the Cymed Seal. It is a moldable, stretchable hydrocolloid ring that conforms to and fills-in any irregular shape in the skin.
   If the washer erodes or melts too quickly, an initial seal was not created. Try using an additional washer (see page 15).
- If you've tried these steps and you still have leakage, call us.

#### Will Medicare pay for these pouches?

Yes! All Cymed pouches receive Medicare reimbursement. Several suppliers take assignment on Cymed products. Call 800 582-0707 for details, or see the supplier list which comes with our sample packs.

# **Basic Steps for MicroSkin® Application**

MicroSkin<sup>®</sup> is easy to apply! The MicroSkin<sup>®</sup> barrier comes with protective paper on BOTH sides. The side strips allow you to handle the barrier without touching the adhesive. Hold the pouch so that you can look at the writing.



Fold down the top of each side strip creating a tab for later use. Remove the circular paper in the center if your pouch has a washer.



Holding the vertical side strips, apply the pouch over the stoma.



5 Remove the paper frame from the non-adhesive side of the barrier. Feel the softness and flexibility of MicroSkin<sup>®</sup>!



Remove the printed square cover paper from the MicroSkin<sup>®</sup> barrier.



Remove the strips of paper from the sidebars by pulling the tabs at the top of each strip, and press down the edges of the barrier.



Call 800 582-0707 for more product information



www.cymedostomy.com

8400 Carbide Ct, Ste B Sacramento, CA 95828

Call or email for free samples 800 582-0707 samples@cymedostomy.com



